60L RUBBISH BIN



RUBBISH BIN INCLUDES:

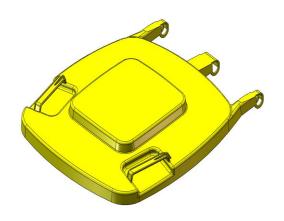
Rubbish bin – Lid – Lid attachments Pedal assembly kit – Wheels and axel.

TOOL REQUIRED PHILIPS SCREW DRIVER

CONTENTS LIST:

4. Pedal with arm

1. Lid



5. Axel



2. Lid attach pin x 2



6. Wheels x 2



3. 60L Bin



7. Pole



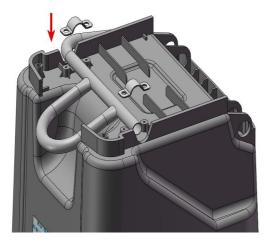
8. Bracket x 2



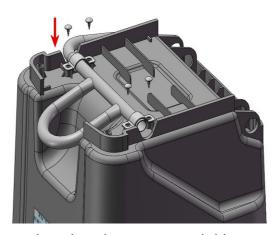
9. Screws x 4



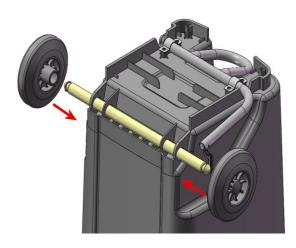
ASSEMBLY INSTRUCTIONS:



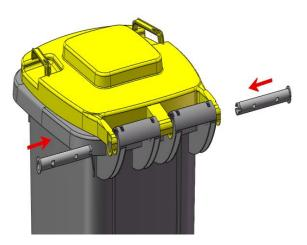
1. Tip bin upside down, place Pedal between screw holes.



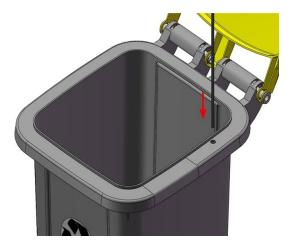
2. Place brackets over pedal bar And secure with screws



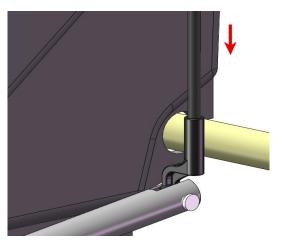
3. Put axel through location holes. Push wheels on until a click sound.



Place lid into location slots.
Secure in place with lid pins
Slight force may be needed.



5. Insert pole through top hole.



6. Slid pole from top of bin into pedal arm.